



We offer a range of different glazing styles with our Inox Glazing system, from the simplicity of the Bern, to the sweeping style of the Barcelona, with many in between.

All our doors are available in a range of 5 standard colours and a premium range of a 13 further options where we can also supply matching coloured frames if needed (see page 20-21 for colour choices).

BRITISH CRAFTSMANSHIP





















NICE



GLAZING CONFIGURATIONS



The Nice door offers a Mediterranean style with four decorative lites that allow the light to stream in without compromising on your privacy.









SCIROCCO GLASS




TAHOE GLASS



ASPEN GLASS







MUNICH



With its large single centre lite drawing the eye,



LYON



The Lyon provides a stunning mix of two smaller lites delicately 'bookending' a larger central lite to optimise light penetration whilst maintaining style.








ROMA GLASS




TAHOE GLASS







PARIS | BIARRITZ



BIARRITZ DOOR SHOWN IN A BESPOKE ORDER TWO-TONE BLUE WITH BLUE FUEGO GLASS OPTION $\,$

BIARRITZ

PARIS

EQUINOX GLASS



FUEGO GLASS

The Paris door delivers flair and grace, and with the Biarritz option, you can make a real statement.



QUANTUM GLASS



TACOMA GLASS









BERN




Understated and classy, it's easy to see why the Bern is our most popular option.











BERLIN



With its striking style and stunning range of glass options, the Berlin door has it all.







LUCERO GLASS





LUNA GLASS



VENETIA GLASS



TAHOE GLASS



BARCELONA







The sweeping grace of the Barcelona design oozes class and sophistication and is proving to be one of our most popular options.

CIELO GLASS



MOJAVE GLASS



UKON GLASS





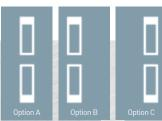
QUARTZ GLASS



PRAGUE



The Prague design's simple symmetry provides a classic look to any modern home.







LUCERO GLASS



ROMA GLASS






COSMO GLASS



DOOR COLOUR OPTIONS

If you are wanting an understated and neutral grey/black or are looking to let people know that your home is the place to be, with a bright hue that showcases its unique personality, we have the colour to bring the best out of your door.



STANDARD COLOURS

Range only available with white frames.





BLUE








WHITE

PREMIUM COLOURS USING DOORCOLOUR™


Available with matching frame colour.



GLASS COLOUR OPTIONS

Our range of glass options have been designed to complement the door styles and use a variety of manufacturing techniques which are encapsulated inside a triple glazed insulated glass unit. With the following glass designs, it is possible to change colours to complement the door colour you have chosen:







RegaLead Ltd

Columbus House | Altrincham Road | Sharston | Manchester | M22 9AF | UK Telephone +44 [0]|6| 946 | 164 | Fax +44 [0]|6| 946 | 1033 | Email sales@regalead.co.uk www.decorativedoorproducts.com